
Phase 3 Phonics

Activity Booklet



Name:



Phase 3 Say It, Join It, Write It Activity 1

Look at the picture. Say the word. Join the letters to build the word. Write the word in the boxes.

say it








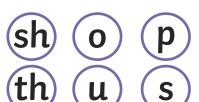







join it














write it
















Phase 3 CVC Word Building Activity


The cheeky caterpillar has munched through all the words! Can you help him to rebuild the words by writing the letters in the phoneme frames?





I Spy with My Little Eye

Tick the box when you find the matching picture.





I Spy and Read

Draw a line to the matching picture when you have read each word.

ship

chin

moth

king



fish

shell


ring

chick

Challenge: Can you spell a word to match one of the pictures?



Phase 3 Pictures and Captions Matching



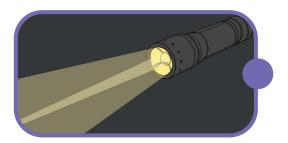
Fish and chips on a dish.



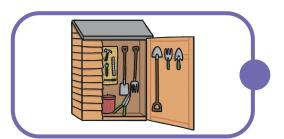
The light of a torch.



Tools in the shed.




Looking at books.



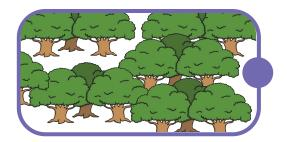
Digging in the soil.



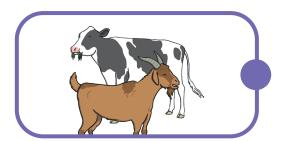
Phase 3 Pictures and Captions Matching



Bow down to the king and queen.



A goat and a cow.



Ships in the port.



Goats in the farmyard.



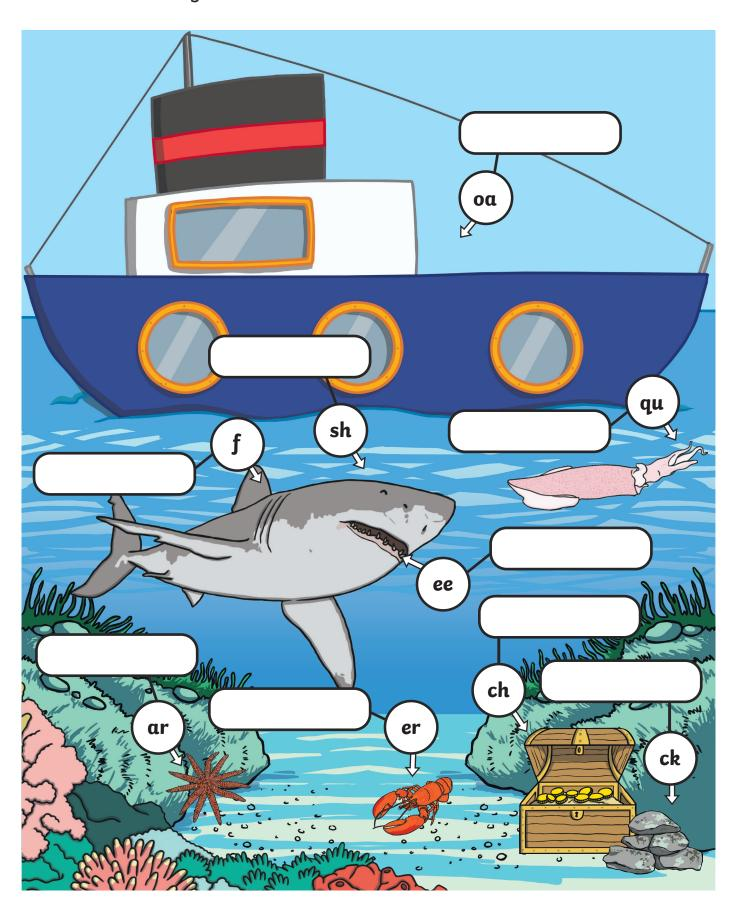
Sixteen trees.





Phase 3 Phonics Picture Activity

Fill in the missing sounds.







Phase 3 Real and Nonsense Words

Can you spot which words are real and which are nonsense below? Fill in your key with a different colour for real words and nonsense words and then colour in the correct boxes below.

	Real Words		Nonsense Words	
•	farmer	zill	pain	soap
	quet	shup	thicker	zoob
	exit	jozzip	shoax	howb
	vab	vat	jaiter	vuch
	wood	quiz	warmer	cow

